

North Valleys Commerce Center

BUILDING K | 9585 NORTH VIRGINIA STREET, RENO, NV 89506







SF AVAILABLE (DIVISIBLE)



MIKE NEVIS, SIOR, CCIM 775.470.8855 mike.nevis@kidder.com

LIC N° S.0061759

SHAWN JAENSON 775.470.8865 shawn.jaenson@kidder.com

LIC N° S.0188002

STEVE KUCERA, SIOR, CCIM 775.470.8866 steve.kucera@kidder.com

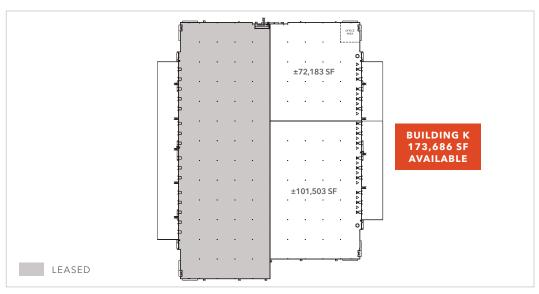
LIC N° S.0172550

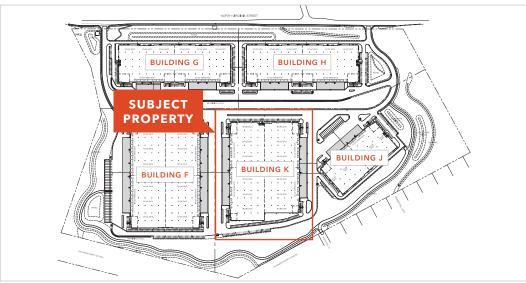




North Valleys Commerce Center

BUILDING K | 9585 NORTH VIRGINIA STREET, RENO, NV 89506







List Price	Negotiable
Space	173,686 SF (divisible to 101,503 and 72,183 SF)
Office Size	Build-to-suit
Estimated OPEX	\$0.07/SF
Delivery Date	Q2 2021 (under construction)
Property Website	WWW.NVCCNEVADA.COM



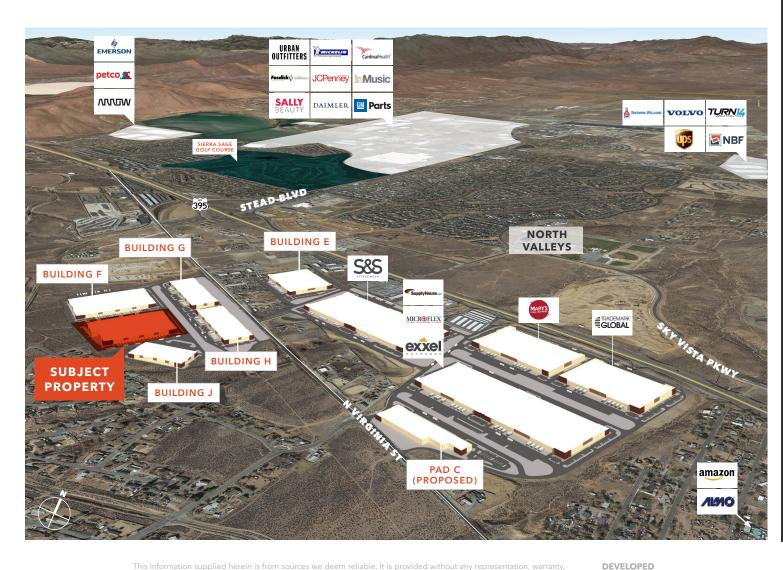




North Valleys Commerce Center

BUILDING K | 9585 NORTH VIRGINIA STREET, RENO, NV 89506

Tenant Aerial



BUILDING HIGHLIGHTS

- **14** dock high doors with mechanical pit type levelers
- **13** knock out panels for future dock doors
- 50' X 56' columns (typical)
- **2** drive in doors
- **3,000** amps, 277/480 volts, 3-phase power
- FRONT loaded
- **ESFR** sprinkler system
- **36'** clear height at first column
- **CROSS** docked, 60' speed bays
- 103 auto parking spaces
- 19 trailer storage spaces
- **7**" slab
- **LED** lighting (30 fc at 36" AFF unobstructed) with motion sensors and photocells for daylight harvesting
- **ROOF SYSTEM** 60 mil single ply TPO roof membrane with R-19 rigid insulation above deck





North Valleys Commerce Center

BUILDING K | 9585 NORTH VIRGINIA STREET, RENO, NV 89506

TRANSPORTATION

Ground	Miles
Reno-Tahoe Int'l Airport	11.2
Reno-Stead FBO	3.9
UPS Regional	12.6
FedEx Express	12.0
FedEx Ground	17.1
FedEx LTL	11.0

DEMOGRAPHICS

2020	3 mi	5 mi	7 mi	
Population	32,833	59,762	172,485	
Households	11,808	21,593	70,236	
Avg HH Income	\$75,624	\$84,387	\$75,101	
Total Employees	5,536	10,804	58,366	

NEVADA STATE INCENTIVES

No state, corporate or personal income tax				
No estate tax, no inventory tax, no unitary tax, no franchise tax				
Right-to-work state				
Moderate real estate costs				
Low workers' compensation rates				
State-qualified employee hiring incentive				

HELPFUL LINKS

Business Costs http://www.diversifynevada.com/selecting-nevada/nevada-advantage/cost-of-doing-business

Business Incentives http://edawn.org/why-nevada/business-advantage/

Cost of Living http://opportunitynevada.files.wordpress.com/2017/11/costofliving.pdf

Quality of Life http://edawn.org/live-play/



Source: https://www.nvenergy.com/about-nvenergy/economic-development/taxes-incentives Last updated: 01/2019

BUSINESS COST COMPARISONS

	NV	CA	AZ	UT	ID	OR	WA
TAX COMPARISONS							
State Corporate Income Tax	No	8.84%	4.9%	5%	7.4%	6.6%-7.6%	No
Personal Income Tax	No	1%-13.3%	2.59%-4.54%	5%	1.6%-7.4%	5%-9.9%	No
Payroll Tax	1.475%	0.711% (2018)	No	No	No	0.09%	No
Monthly Property Tax (based on \$25M market value)	\$22,969	\$20,833	\$68,096	\$29,687	\$34,792	\$36,778	\$21,122
Unemployment Tax	0.3%-5.4%	1.5%-6.2%	0.04%-10.59%	0.2%-7.2%	0.4%-5.4%	1.2%-5.4%	0.1%-5.7%
Capital Gains Tax	No	Up to 13.3%	Up to 4.54%	5%	Up to 7.4%	Up to 9.9%	No

DEVELOPED
BY

PANATTONI

